# Survey Results for CSUEB PreK-12 Professional Education Unit Exit Survey

This East Bay Education Unit (TED, EDLD, EPSY and CSD) survey is used to gather "common" data from it's credential and master's students for programs in Adm Svcs, Curr/ECE, Ed Tech, PPS, Reading, Spec Ed, Speech, and Teaching; programs may optionally include a supplemental exit survey

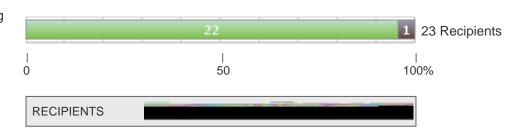
Included Response Periods: 2017 Spring Spec Ed Mild-Moderate Disabilities

Compare Results By: No Grouping

#### **Overall Summary**

Total Survey Recipients: 23

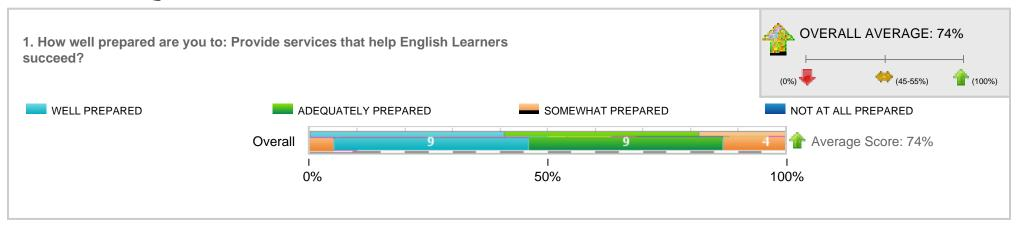
Response Rate for 2017 Spring Spec Ed Mild-Moderate Disabilities

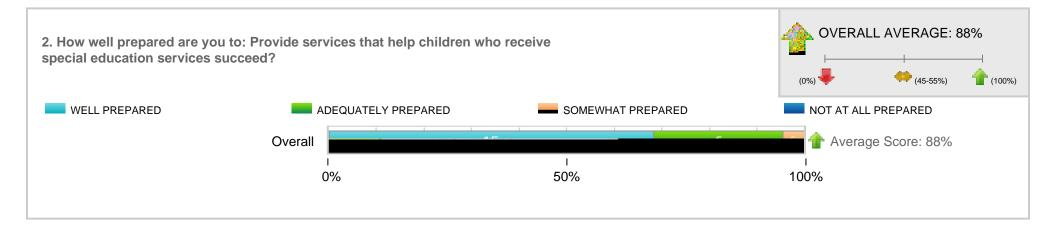






### **Detailed Question Results**





## **Detailed Question Results**

3. How well prepared are you to: Create a school environment in which all individuals

#### **Detailed Question Results**

